Christmas Card

Ask an adult to help you cut out and fold your own Christmas cards and give them to your family and friends





Fold on this line



Illustrations © Simon Rickerty 2017

Christmas Card



and a Happy New Year!

Thank you cards

Ask an adult to help you cut out these cards. Give these to your family and friends to say thank you for your lovely presents


Thank you for	
From	
Happy New Year	
- &	
Dear	
Thank you for	
From_	
Happy New Year	





Tree Decorations

Colour and ask an adult to help you cut out your own decorations to put on your Christmas tree








Tree Decorations

Colour and ask an adult to help you cut out your own decorations to put on your Christmas tree





Finger Puppets

Colour and ask an adult to help you cut out these Ten Little finger puppets and put on your own puppet show for some Christmas fun!



Step 1Colour in your finger puppet



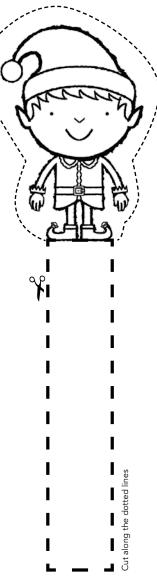
Step 2Carefuly cut around the finger puppet and the dotted line, get an adult to help




Step 3Wrap the dotted line rectangle round your finger, like a ring



Step 4Get two pieces of sticky tape and attach to the back of the puppet and the rolled paper



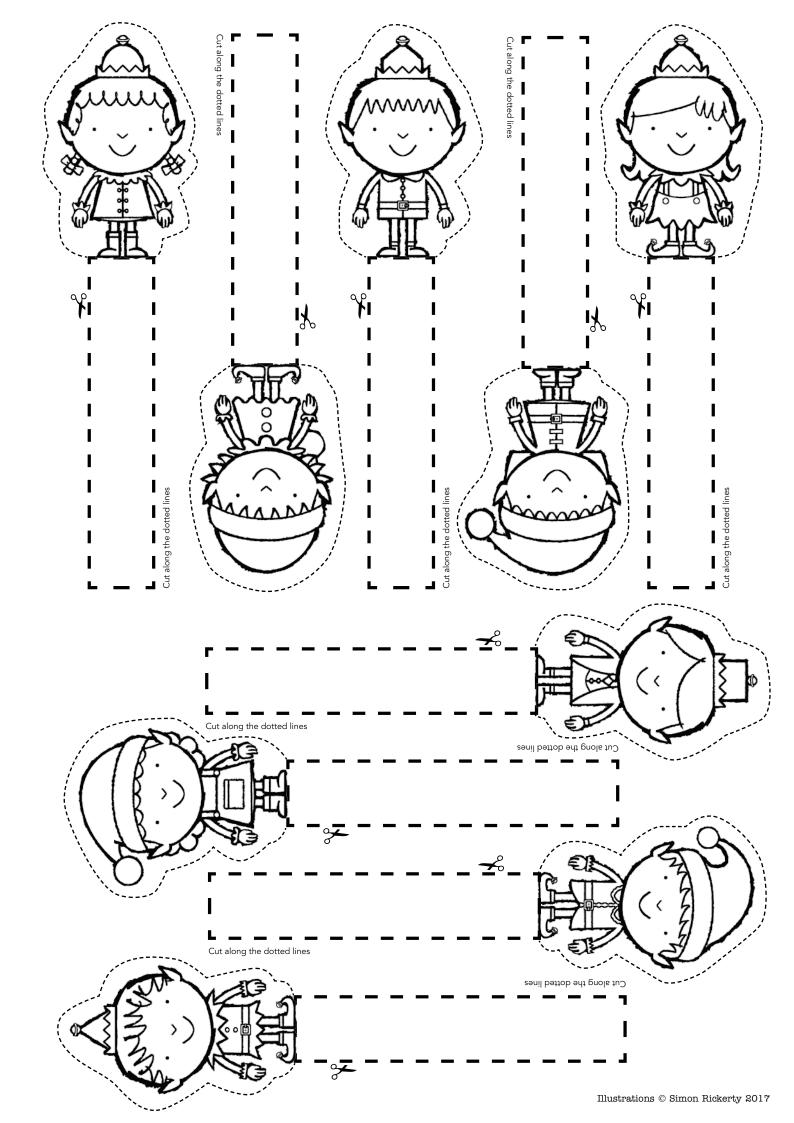


llustrations © Simon Rickerty 2017



thepicturebookpost.co.uk






Spot the Difference

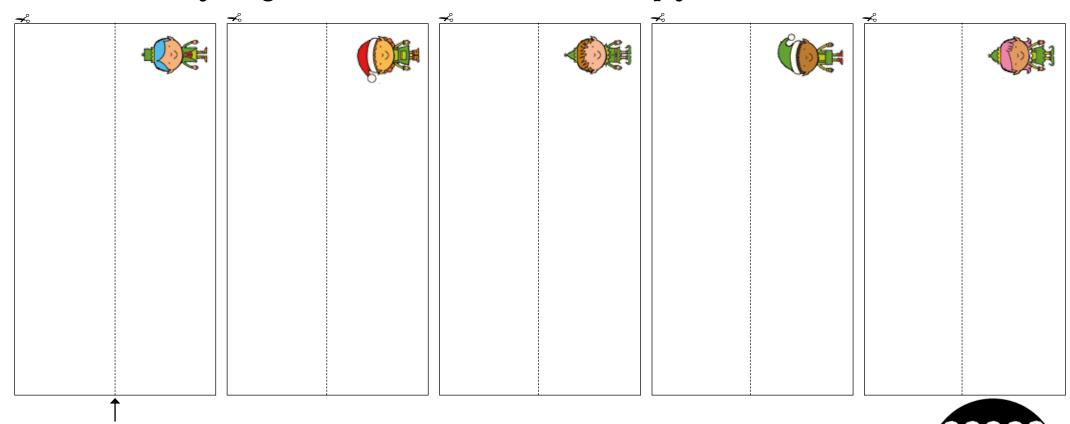
There are 5 differences in the bottom image. Can you spot them all?





Place cards

Decorate these place cards for your Christmas dinner table. Don't forget to add your guests names! Ask an adult to help you cut them out.



Place cards

Decorate these place cards for your Christmas dinner table. Don't forget to add your guests names! Ask an adult to help you cut them out.

